
The Last Pokémon Master: An Unofficial Pokémon GO Adventure Authorless Event Kit



Gotta Read 'Em All!




an imprint of Bonnier Publishing USA

Table of Contents

1. About the Book 3
2. Pin the tail on the Pikachu 4-6
3. Pokémon Bean Bag Capture Contest
4. Pokémon Scavenger Hunt
5. Design-Your-Own Poké Ball
6. Read & Play Activity14





About the book: In this exciting chapter book readers follow a trio of best friends as they enter the ultimate Pokémon fantasy, or dare we say nightmare. Will Lucas and friends be able to battle and catch the Pokémonon-the-loose before their entire city, or even worse, the entire planet is destroyed?

#GottaReadEmAll

PBK ISBN: 9781499805406 PBK On Sale: 11/01/16 Page Count: 160 Trim Size: 5.19" x 7.63" Ages: 8-12 PBK Price: \$7.99 (CAN \$10.99)

HC ISBN: 9781499805390 HC On Sale: 11/15/16 Page Count: 160 Trim Size: 5.19" x 7.63" Ages: 8-12 HC Price: \$17.99 (CAN \$23.99)




Pin-the-Tail on the Pikachu!

- Print out the image of Pikachu on the next page and hang on a wall.
- Print out the page with Pikachu's tails, cut them out, and add a piece of tape to the back.
- Put a scarf, bandana, or mask over participants eyes and spin them in a circle 3-5 times.
- Have participant try to pin-the-tail on Pikachu.
- Who ever gets the closest placement to where his tail is wins!




Pin-the-Tail on the Pikachu!





an imprint of Bonnier Publishing USA

Pin-the-Tail on the Pikachu!





Pokémon Bean Bag Capture Contest

- Print and cut-out the following pokémon.
- Cut four wholes in a large piece of poster board.
- Arrange and paste the pokémon next to the holes in the poster board.
- Place the poster board leaning against a wall so there is space for a bean bag to go through the holes.
- Have participants take turns throwing bean bags at the holes to "capture" the pokémon.
- Who ever captures the most wins!




Pokémon Bean Bag Capture Contest





Pokémon Bean Bag Capture Contest

Example Board





Pokémon Scavenger Hunt

- Print and cut-out the following pokémon.
- Place them around the store on shelves and other creative hiding places.
- Print the tally sheet and hand out to all participants.
- Have participants go around the store to "catch" the wild pokémon.
- Whoever has caught the most pokémon on their tally sheet at the fastest pace, wins!




Pokémon Scavenger Hunt



Pokémon Scavenger Hunt

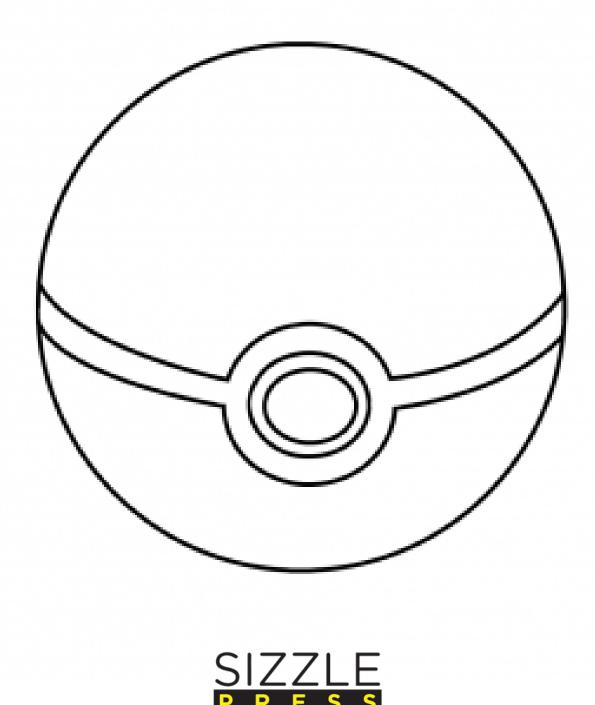
Check-off the pokémon you spot in the store!





Design-Your-Own Poké Ball

- Print and cut-out the poké ball below.
- Color and design it however you like!





Read & Play!

- Read the first three chapters of *The Last Pokémon Master: An Unofficial Pokémon GO Chapter Book* during a story time.
- Ask participants to then open their Pokémon GO app and see if any pokémon are nearby.

 BONUS: If your store has a pokéstop nearby that can be accessed in-store, place a lure down after reading to bring more pokémon into the space.

